

Your Easy-Peasy Guide to Navigating Unaccompanied Minor Flights!






Welcome Aboard!

Hey there! This guide is your **easy-peasy** resource for navigating **unaccompanied minor flights**. Whether you're a parent or a guardian, we'll walk you through everything you need to know to ensure a smooth journey for your little traveler!





Understanding Unaccompanied Minor Services


Airlines offer **special services** for unaccompanied minors, ensuring their safety and comfort. These services include **priority boarding**, dedicated staff, and assistance during layovers. It's essential to check with your airline for their specific policies and age requirements.





Booking the Flight

When booking, make sure to select the **unaccompanied minor option**. Provide all necessary details, including the child's age and any special requirements. **Double-check** the flight times and layovers to avoid any last-minute surprises on the day of travel!








Packing Essentials

Pack a **small carry-on** with essentials like snacks, a favorite toy, and a **charged device** for entertainment. Don't forget to include a **copy of important documents** like ID and contact information. Keeping them comfortable will make the journey much more enjoyable!



At the Airport

Arrive at the airport early to allow enough time for check-in and security. Stay with your child until they are safely handed over to the airline staff. It's a good idea to explain the process to them, so they feel more at ease during their journey.







Safe Travels!

Congratulations! You're now equipped with the knowledge to navigate unaccompanied minor flights like a pro.

Remember, **communication** is key, and keeping things light-hearted will help your child feel secure. Happy travels and safe adventures ahead!



Thanks!

address = P.O Box 139 Central Islip NY 11722,USA Email= jonnydok466@gmail.com Phone number= +1-800-416-8919 Website = www.flyfairtravels.com

